

Suffolk door collection



Express your Personality

Introduction

The Suffolk Collection is a range of 23 versatile PVC-u door styles, thoughtfully designed to emulate the aesthetic character of timber doors but with the added security benefits and low maintenance qualities that modern day living demands.

You can choose from a range of 10 standard woodgrain effect finishes or alternatively Suffolk Doors can be Kolorbonded to any RAL colour of your choice.

4 simple steps to create your very own entrance...



Choose a style from the 23 versatile designs




Choose a door colour from our range of 10 standard finish options or select the RAL colour of your choice for Kolorbonding



Choose your combination of glass/panel designs



Choose from our range of door furniture to complete your individual door design



contents

Pg 4
Pg 6
Pg 8
Pg 9
Pg 10
Pg 12
Pg 14
Pg 16
Pg 17
Pg 18
Pg 20
Pg 22
Pg 24
Pg 26













The Sudbury door follows a more classic layout and as such is one of the more versatile options in terms of its suitability for a wide spectrum of property styles.

You may choose to stick to a simple, minimalist look using clear or perhaps etched glass or alternatively add a splash of colour and creativity choosing from a vast range of available decorative glass options.







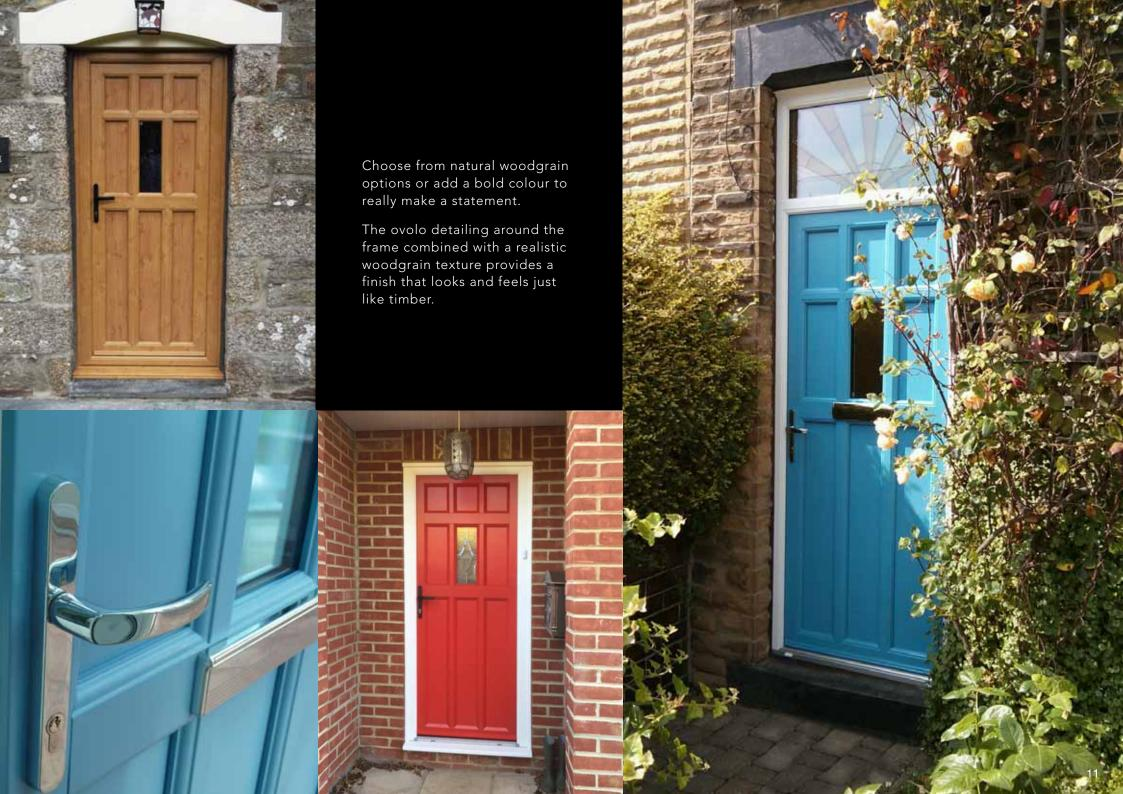




The Assington

Make a bold statement with the Assington style door, the striking panel layout with central glass results in a strong and balanced design.








The Newton

Another popular choice from the complete range of 23 styles is The Newton.

Retaining classic features on your property may be important. This elegant style, with its exaggerated proportions is often used in conjunction with a vertical glass design to create a really strong identity.
















Although many designs in the range are suited to period properties, The Suffolk Collection also includes a series of contemporary styles, none more contemporary than the Brett.







Security

Ultimate security for Suffolk Doors is provided by their own unique multipoint lock system.

Each door is fitted with a robust 12/14 point lock (dependent on door height) that includes a series of roller cams, hook locks, dead locks, shoot bolts and centre latch.

To prevent cylinder manipulation, a 3 star high security cylinder is fitted, in keeping with British Standard requirements.













Equally, the hinge side of all Suffolk Doors are secured with 3 high security hinges complete with anti-jemmy claws.

For your convenience, all doors are supplied with 5 keys as standard.









Furniture

Our elegant door handles are available in White, Black, Chrome, Brass or Antique Black, all with letter plates to suit. Your selection will often be influenced by your chosen door style and the colour/finish of your door.



Great design is all about the detail. Our specialist range of door knockers, pull knobs and spy holes will provide the finishing touches and all important kerb appeal.

The range is available in both chrome or brass finish and will enhance and complement your door design and colour.







Umbrella Dome Knob Knob











Ring Knocker







Urn Knocker with Spyhole




Traditional Detailing





Our Antique Black handles and letterplates are perfect for more traditional style doors.





New for 2016

Optional 175mm Featured Midrail

Suffolk Collection entrance doors are engineered with a slimline midrail as standard in order to achieve equal sight lines and proportions across the range of styles.

However, a number of styles in the collection have been designed to closely emulate traditional timber doors and are therefore best suited to include the new 175mm Featured Midrail option. Deeper in proportion, this option is more in keeping with the appearance of typical timber door designs.



The combination here of Irish Oak finish and 175mm Midrail makes it difficult to distinguish from it's timber equivalent.

The deeper midrail also provides a different dynamic on more contemporary designs.





Choose from ten woodgrain coloured foils...

There are a total of 10 woodgrain coloured foils to choose from. Each designed to provide a realistic painted or natural woodgrain finish but offering the minimal maintenance qualities associated with modern PVC-u products.









Due to possible variations in the printing process, please refer to physical colour swatches for an accurate representation of the above colours.

...or select a colour of your choice

If the colour you would like for your new door is not within our range of woodgrain foils then choose your desired Kolorbond colour and this will be applied to either smooth PVC-u or White Woodgrain foil depending on your preferred finish.

You can choose to have the colour applied to the inside and outside of the door or outside only leaving a fresh white internal finish.

Your Style... Your Colour... Your Door



Kolorbond is a specialist PVC-u 3 coat application that is tough, durable and guaranteed against all weather conditions





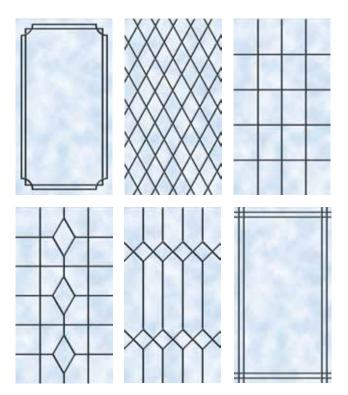
Glazing

Often entrance door design is dictated by the need for extra light, or the desire to retain the original period design.

Our door range not only gives you a terrific choice of colours and designs but the flexibility of our glazing options allow you to either 'go create' a new look or stay classic and authentic.

The options are simply vast and include plain glass, obscured, coloured, etched glass, leaded and bevelled designs. All of these include a multitude of variations so you are sure to find something to suit the style of your door and property.





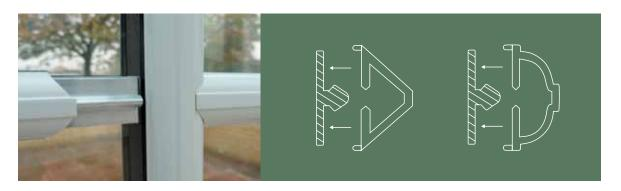
Lead patterns can really help to accentuate period features.

Style and Durability

Our authentic Georgian grille design will instantly create the period look.

Because the bars are fixed to full length aluminium backing strips, there is no risk of the bars warping or bending.






Decorative Glazing

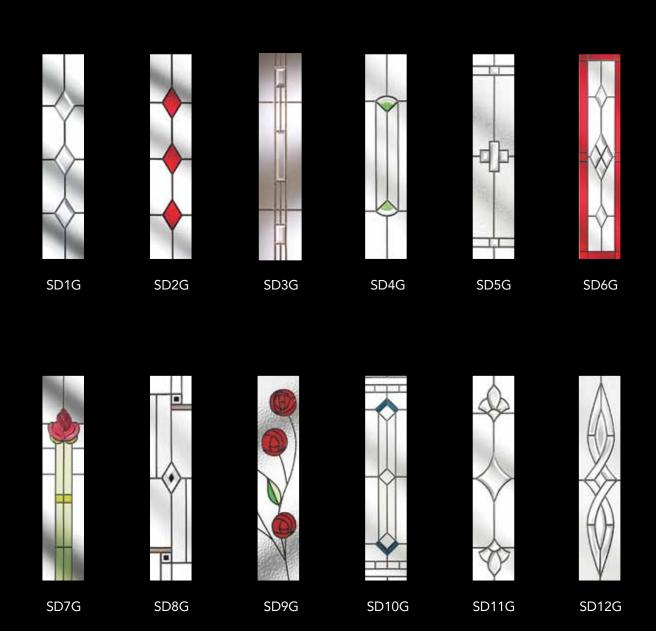
Coloured and bevelled glass designs can offer a traditional appearance, whilst more simplistic etched glass designs give a contemporary look.

The dimensions of these glass patterns can be adapted to suit the style of your chosen door with half, dual, and full height glazed panels.

You may wish to personalise your home further by having your house number etched or bevelled within the design.




Coloured, Leaded, Bevelled or Etched Toplights



The above designs are for guidance only, please speak to your consultant for advice on the full range of options.

More Styles More Inspiration



The choice of colour is endless and with so many styles to choose from you can create your own unique look, whether traditional, classic or contemporary.



Style Selector





33-35 Brecon Road, Abergavenny NP7 5UH **Telephone 01873 858428**

Email sales@heronhurst.co.uk

www.heronhurst.co.uk

Suffolk Collection Entrance Doors are installed by a select network of UK installers.

All enclosed photography is subject to third party copyright and must not be used outside of this brochure.

In keeping with market trends and improvements we reserve the right to change specifications and hardware accordingly and without notice.

Some fittings may therefore differ slightly from those on the images shown at the time of print.





Express your Personality